


1

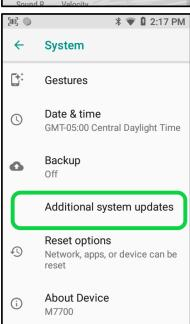
Before proceeding with the OTA update, verify that the Striker:

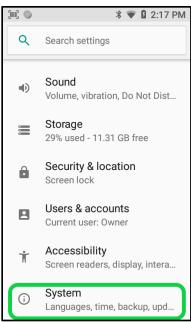
- is connected to a wireless network with internet access.
- has a Battery charge greater than 30%

2

Go to **Settings** → **System** → **Additional system updates** Press **Update**



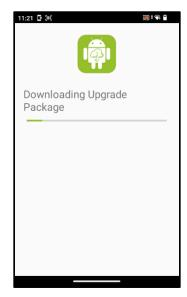


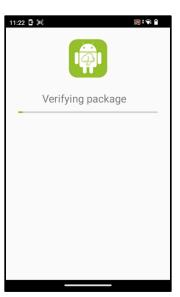




Allow a few minutes while the Striker downloads and installs the system update.

The Striker will reboot on its own upon successful completion.





4

Go to Settings → System → Additional System updates

Verify Firmware is updated: Current and Update ID numbers should match

